

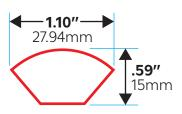
Molding Specifications

BAMBINO I - VIII

END CAP



QUARTER ROUND



The following molding specifications pertain to these specific Bambino finishes:

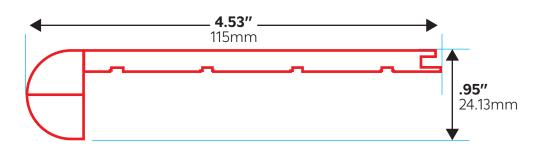
BB-I Dolce BB-V Damier

BB-II Toy Block BB-VI Coffee Feather

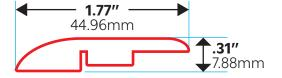
BB-III Ganache BB-VII Rivoli

BB-IV Monogram BB-VIII Chambery

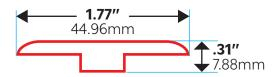
FLUSH STAIR NOSE



REDUCER



T-MOLDING

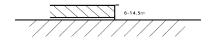


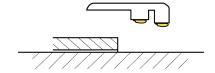


Molding Installation BAMBINO I - VIII

END CAP

Apply curing glue on the reverse side.

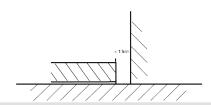


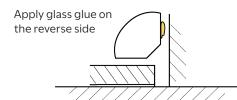


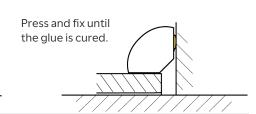
Press and fix until the glue is cured.



QUARTER ROUND

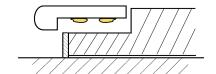




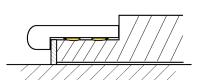


FLUSH STAIR NOSE

Apply curing glue on the reverse side.

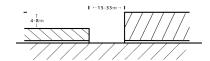


Press and fix until the glue is cured.

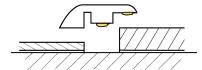


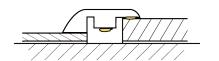
REDUCER

Leave 15-35mm gap for Reducer



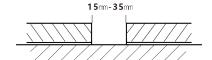
Apply curing glue on the reverse side.



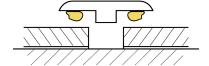


T-MOLDING

Leave 15-35mm gap for T-Molding



Apply glass glue on the reverse side.



Press and fix until the glue is cured.

